IMPACT OF FOLIAR APPLICATION OF SOME MICRNUTRIENTS NANAOFERTILIZER ON GROWTH AND YIELD OF JERUSALEM ARTICHOKE

H. W.A. Al-juthery Assist.Prof. S. F.Saadoun* Researcher

College of Agriculture, University of Al -Qadiseyah hayyawi.aljutheri@qu.edu.iq

ABSTRACT

A field experiment was carried out at the fields of Al- Husseiniya District, Taliaa Township, Babylon Governorate, to study the response of the Jerusalem artichoke to foliar application of micro nutrients nano-fertilizes of Nano Iron, Zinc, Copper ,and Manganese foliar applied at 25, 50, 75 and 100 g nano-fertilizer 100 L⁻¹ water, and 1 kg naonfertilizers ha⁻¹(as recommended) dissolved in 400 liters of solution ha⁻¹. The experiment included single , di, tri and tetra combinations, as well as a tetra combination of a traditional source, in addition to control(distil water only) using RCBD with 3 replicates . Growth parameters tested were chlorophyll SPAD, dry matter yield of vegetative, tubers yield, inulin yield and % of sucrose and ascorbic acid. Results indicated that nano-applied treatment of (Cu+ Zn+ Fe+ Mn) was significantly higher followed by the triple, di and single spray combinations, in yield of fresh and dry tubers, vegetative and inulin yield giving 77.928, 19.906, 6.584 and 13. 235 Mg ha⁻¹) ,respectively , compared with traditional fertilizers (34.320, 6.284, 3.908, and 3.345 Mg ha⁻¹) and the control (22.655, 3.234, 3.390 and 1.201 Mg ha⁻¹), respectively. The highest % of sucrose and ascorbic acid (vitamin c) (61.13% and 8.1%) were with tetra nano (Cu +Zn +Fe+ Mn) than other treatments.

Keywords: Nanofertlizers, Soft tubers yield, sucrose, Inulin, Ascorbic acid * Part of M.S.c Thesis of the second author .

الجوذري والسلطاني مجلة العلوم الزراعية العراقية -2018 :49(4):575-585 تاثير رش بعض أسمدة المغذيات الصغرى النانوية في نمو وحاصل الإلمازه Jerusalem Artichoke سحر فاضل سعدون السلطاني * حياوى ويوة عطية الجوذري ىاحثة استاذ مساعد كلبة الزراعة - جامعة القادسية

hayyawi.aljutheri@qu.edu.iq

المستخلص

نفذت تجربة حقليه في احد حقول الحسينية – محافظة بابل لدراسة استجابة محصول الالمازة لرش أسمدة المغذيات الصغرى النانوية الحديد والزبك والنحاس والمنغنيز وبتراكيـز 25و 50 و 75 و100غم سماد لتر⁻¹ ماء) للرشة الاولى والثانية والثالثة والرابعة بالتتابع وحسب التوصية بمقدار 12غم سماد نانوي ه⁻¹ وبواقع 400 لتر محلول رش ه⁻¹، برش منفرد وبتوليفات ثنائية وثلاثيه ورباعيه فضلا عن توليفه رياعية من مصدر تقليدي بالإضافة إلى معاملة المقارنة (الرش بالماء فقط) ،وفق تصميم القطاعات الكاملة المعشاة ويثلاثية ويثلاثيه ورباعيه فضلا عن توليفه رياعية من مصدر تقليدي بالإضافة إلى معاملة المقارنة (الرش بالماء فقط) ،وفق تصميم القطاعات الكاملة المعشاة ويثلاثة عن توليفه رياعية من مصدر القطاعات الكاملة المعشاة ويثلاثة مكررات في بعض معالم مؤشرات النمو ومحتوى الاوراق من الكلوروفيل SPAD وحاصل الوزن الجاف للمجموع الخضري وحاصل الدرنات و محتوى وحاصل الارنات و محتوى وحاصل الدرنات في بعض معالم مؤشرات النمو ومحتوى الاوراق من الكلوروفيل SPAD وحاصل الوزن الجاف للمجموع الخضري وحاصل الدرنات و محتوى وحاصل الايني والسب المنوية للسبكرور والاسبكوربيك اسد. أظهرت النتائج تفوق معاملة رش ناتو رياعي و محتوى وحاصل الدرنات و محتوى وحاصل الايني ولين والنسب المنوية للسبكرور والاسبكورييك اسد. أظهرت النتائج تفوق معاملة رش ناتو رياعي و محتوى وحاصل الدرنات الطري والجاف وحاصل الدرنات المجموع الخضري وحاصل الدرنات و محتوى وحاصل الدرنات المرم والجاف وحاصل الوزن الجاف للمجموع الخضري وحاصل الوزن الجاف المجموع الخضري وواحال الوزن الجاف و محتوى وحاصل الوري العوان و محتوى وحاصل الوزن الجاف وحاصل الدرنات الطري والحاف وحاصل الوزن الجاف للمجموع الخضري وحاصل الاينولين (32.90 و 30.90 و

كلمات مفتاحية: الأسمدة النانوية، حاصل الدرنات الطري، السكروز، الاينولين، الاسكوربيك اسيد البحث مستل من رسالة الماجستير للباحث الثاني"

*Received:14/1/2018, Accepted:29/4/2018

Foliar application is a complementary method to soil additives to improve yield quantity and quality. Many field experiments have shown significant effects of nutrient uptake when spraying their solutions on the vegetative part of the plant (4). In recent years, nanofertilizers or coated nano-nutrients with effective properties have been emerging to accelerate crop growth and nutrient release on demand, control nutrient release that regulates plant growth and enhance its target activity (13,25 and 27). Materials whose particle sizes are between 1 and 100 nm for at least one dimension are called nano-materials (21). Thus, NMs can equip one or more nutrients to improve growth and production of plants with better performance and lower amounts of traditional fertilizers and slow nutrient release, in line with the crop growth curve (16). Nano fertilizers can achieve rapid plant response, particularly with soil problems, high pH, carbonate minerals and insufficient root growth (32). Some studies have demonstrated the importance of active nano fertilizers in terms of increased nutrient efficiency, higher yield, better quality, and safer environment (26 and 37). Jerusalem artichoke (Hilianthus tuberosus L.) one of the perennial vegetable crops of the composite family, but is grown each year after maturation in the autumn to give new spring growth (30). It is also a promising crop of bio-fuel (43)due to high sugar production 9-13 Mg ha⁻¹ of tubular carbohydrates (2 and 5). And has many application areas such as green or ensiled forage, a cover crop in marginal area, source of inulin for foods, material for production of various chemicals, pharmaceuticals and industrial applications, etc. (9,12, 18 and 30) were used in the industry for fructose, which is very useful for diabetics (43). This study aims to: Find out the response of Jerusalem artichoke to foliar applied nano fertilizers of micro nutrients individually In some growth parameters and compared to traditional micronutrient fertilizers.

MATERIAL AND METHODS

This study was carried out in a field Al-Husseiniya districts of - Taliaa Township -Babylon Governorate for the agricultural season 2015-2016 between the two points of north (32 10.692 and 32 10.617) and east (44 48.457 and 44 48.538) according to the Universal Transverse Mercator (UTM) Positioning System (GPS) in Silty Clay Loam soil with chemical and physical characteristics, shown in (Table 1), to study the response of Jerusalem artichoke to foliar applied nano fertilizers of micro nutrients. The soil was prepared after plowing by the rotary plow, and furrows was worked on 75 cm apart. The field was divided into three blocks leaving guard spaces among them. A RCBD with three replicates was used in experiment with 17 treatments to foliar applied nano-fertilizers of micro nutrients, copper, zinc, iron and manganese(Table 2.). At 1-4-2016, Jerusalem artichoke was planted local cultivar a white color Gradually of 5.5-7.5 cm with a depth of 15 cm and a distance of 40 cm between hole and others. Irrigation was done as needed and weeds control using herbicide Matador 200 ml in 400 L⁻¹water within optimal spray time. DAP (N-P:18%N- 46% P₂O₅) was added before planting as a starter at 200 kg ha⁻¹ and the addition of potash fertilizer 150 kg fertilizer ha⁻¹ of potassium sulphate (41.5 K) all the treatments were prose and mixed with the rotary plow with the soil in a homogeneous manner and the addition of nitrogen fertilizer urea 46% N in four split by (10.20,30 and 40%) for each split of the total amount of the fertilizer 300 kgN ha⁻¹ agreement with the stages of growth of the first crop after a month from planting followed by other applications in month from one to another. After 60 days of planting, nano fertilizers of chelate micro nutrients were sprayed with nano zinc (20% Zn), nano copper (15% Cu) nano iron (13% Fe) and nano manganese 18% Mn in single, di and try and tetra mixtures In addition to the tetra sources of traditional chelated fertilizers in similar concentrations of nano fertilizers in addition to the treatment of control(distil water), with concentrations of (25, 50, 75 and 100 g of fertilizer dissolved in 100 L^{-1} water) for the spraying of first, second, third and fourth and as recommended by 1 kg nanofertilizer ha⁻¹,As recommended by the sepehr parmis company for the production of nanofertilizers Iran (http://www. sepehrparmis. com), 15 days between (Table 2.) dissolved in

400-liter spray solution ha⁻¹.

property	value	Estimated methods
Particle size distribution (gm kg ⁻¹ soil)		
Clay	300	
Silt	580	Salim and Ali,2017
Sand	120	
Texture	Silty Clay Loam	
CEC Cmol _c kg ⁻¹ Soil	26.3	Salim and Ali,2017
OM gm kg ⁻¹ Soil	16.0	Salim and Ali,2017
Calcite gm kg ⁻¹ Soil	217	Salim and Ali,2017
рН	7.7	Salim and Ali,2017
EC(1:1) (dS m ⁻¹)	2.6	Salim and Ali,2017
Available macronutrients (mg kg ⁻¹ soil)		
Ν	27	Salim and Ali,2017
Р	14	Salim and Ali,2017
K	290	Landon,1984
Available micronutrients (mg kg ⁻¹ soil)		
Cu	0.24	Tandon,1999
Zn	0.26	Tandon,1999
Fe	0.53	Tandon,1999
Mn	0.32	Tandon,1999
Bulk density Mg m ⁻³	1.4	Landon,1984

Table 1. Some soil properties

Table 2, shows the ex	periment treatments	, spray concentrations and	l number of spraving
I ubic 2. bild who the ch	permitter cathents	, spray concentrations and	number of spraying

No	Treatments of approxing	gm fetilizer 100 L ⁻¹	gm fetilizer 100 L ⁻¹	gm fetilizer 100	gm fertilizer 100 L ⁻¹
INO	Treatments of spraying	water*	water**	L ⁻¹ water***	water***
T				0	
T ₁	Control	0	0	0	0
T_2	Nano(Zn)	25	50	75	100
T ₃	Nano (Cu)	25	50	75	100
T_4	Nano (Fe)	25	50	75	100
T_5	Nano (Mn)	25	50	75	100
T ₆	Nano (Zn+Cu)	25+25	50+50	75+75	100+100
T ₇	Nano (Zn+Fe)	25+25	50+50	75+75	100+100
T ₈	Nano(Zn+Mn)	25+25	50+50	75+75	100+100
T ₉	Nano(Cu+mn)	25+25	50+50	75+75	100+100
T ₁₀	Nano(Cu+Fe)	25+25	50+50	75+75	100 + 100
T ₁₁	Nano(Mn+Fe)	25+25	50+50	75+75	100+100
T ₁₂	Nano(Cu+Fe+Zn)	25+25+25	50+50+50	75+75+75	100 + 100 + 100
T ₁₃	Nano(Cu+Fe+Mn)	25+25+25	50+50+50	75+75+75	100 + 100 + 100
T ₁₄	Nano(Fe+Mn+Zn)	25+25+25	50+50+50	75+75+75	100+100+100
T ₁₅	Nano(Cu+Mn+Zn)	25+25+25	50+50+50	75+75+75	100+100+100
T ₁₆	Nano(Fe+Mn+Zn+Cu)	25+25+25+25	50+50+50+50	75+75+75+75	100+100+100+100
T ₁₇	Traditinal (Zn+Fe+Mn+Cu)	25+25+25+25	50+50+50+50	75+75+75+75	100+100+100+100

*fist ,** second,*** third, and****fourth spraying At the stage of tubers maturity some growth and vield parameters of were estimated. Soil analyses were conducted before trial using methods mentioned at (Table 1) for physical and chemical soil properties. Nutrient concentrations in leaves and tubers of plants after wet digestion were measured according to Hayens (14). Total chlorophyll was measured using (SPAD).yield dry matter of vegetative part was estimated for 10 plants and dry mater of tubers yield Mg ha⁻¹ were measured according to AOAC, (1). Wight of Fresh tubers yield to all plants in treatments were taken, inulin content in dry tubers was analysis according to Saengkanuk et al.,(34) and yield was calculated from (Inulin yield Kg ha⁻¹=% inulin× yield of dry tubers) (31).Percentage of ascorbic acid and sucrose the gas chromatography-mass spectroscopy method was done according to Vijisaral et al., (42). The GC-MS equipment (GCMS-QP2010 Ultra) was used for identification of chemical compound from the crude extract of Jerusalem artichoke tubers. Column oven temperature was initially set at 40 °C for 3 min, then increased to 300°C (ramp, 10 °C/ min) and held for 5min. An HP-5MS fused silica capillary column (Hewlett-Packard, 30 nm, 25 nm i.d., 0.5 µm film Thickness, cross-linked to 5 % phenyl methyl siloxane stationary phase) was used. Ultra-high purity helium (100%) was used as the carrier gas at flow rate of 1 ml/min. After injection of the samples and obtaining chemical compounds ascorbic acid and sucrose, the obtained compounds were matched with standard compounds National Institute of Standards and Technology (NIST), then the compounds of the extract were distinguished. Analysis of variance were analyzed using a simple one-way experiment and Duncan test using Genstate program.

Total chlorophyll SPAD: From (Table 3.), showed that the treatments of spraying fertilizers with different combinations of single, di, tri and tetra have achieved significant effect in the content of chlorophyll SPAD .The highest content was achieved in the tetra combination of nano-spray (Fe+Cu+Mn+Zn) which was 50.2 SPAD compared to control and tetra combination of traditional source (38.6 and 47.4 SPAD), respectively.

RESULT AND DISCUSSION

Table 3. Effect of spraying of nanofertilizers of micronutrients in the content of leaves of chlorophyllSPAD, soft and dry tubers yield, vegetative and inulin yield and % of dry matter in tubers.

	,	i i	, 6	·		·	
No.Tr	Chlorophyll SPAD	Soft tubers yield Mg ha-1	DM yield of vegetative Mg ha-1	% Tuber dry matter	DM Tubers yield Mg ha-1	Inulin Content % DM tubers	Inulin yield Mg ha-1
T ₁	38.6 g	22.655 h	3.390 f	14.28 f	3.234 f	37.12 d	1.201 e
T ₂	42.5 f	27.333 g	3.632 ef	18.44 e	5.043 e	45.16 cd	2.285 de
T₃	42.9 f	28.100 fg	3.693 def	18.93 e	5.323 e	45.40 cd	2.407 de
T ₄	43.2 f	29.355 fg	3.758 def	19.22 e	5.638 de	45.60 cd	2.571 de
T₅	43.5 ef	30.223 f	3.750 def	18.98 e	5.741 de	45.20 cd	2.582 de
T ₆	45.4 de	45.335 d	4.400 cde	21.08 d	9.550 с	53.80 bc	5.142 c
T ₇	46.6 cd	45.488 d	4.250 cdef	21.59 cd	9.814 c	54.60 bc	5.354 c
T ₈	46.6 cd	45.602 d	4.330 cde	21.00 d	9.583 с	53.40 bc	5.140 с
T ₉	45.9 d	45.700 d	4.191 cdef	21.00 d	9.604 c	53.80 bc	5.192 с
T ₁₀	46.7 cd	45.688 d	4.592 cd	21.12 d	9.639 c	54.80 bc	5.277 c
T ₁₁	47.2 bcd	45.720 d	4.683 с	21.66 cd	9.890 c	54.60 bc	5.407 с
T ₁₂	48.2 abc	62.442 c	5.675 b	23.78 b	14.863 b	58.36 ab	8.722 b
T ₁₃	48.8 abc	65.556 b	5.642 b	23.89 b	15.677 b	58.60 ab	9.135 b
T ₁₄	49.0 ab	66.434 b	5.708 b	23.45 b	15.579 b	58.20 ab	9.080 b
T ₁₅	48.8 abc	66.552 b	5.742 b	23.13 bc	15.374 b	57.60 ab	8.870 b
T ₁₆	50.2 a	77.928 a	6.584 a	25.55 a	19.906 a	66.40 a	13.235 a
T ₁₇	47.4 bcd	34.320 e	3.908 cdef	18.32 e	6.284 d	53.24 bc	3.345 d

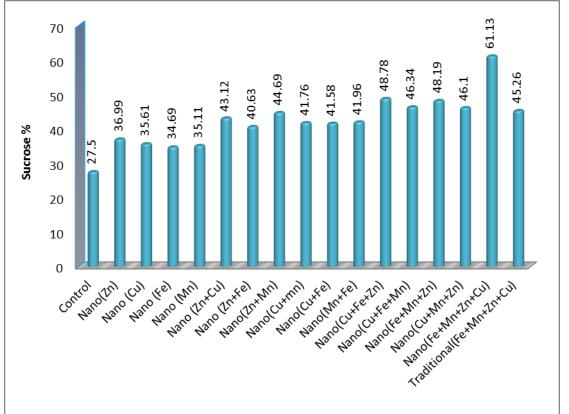
Soft tubers yield (Mg ha⁻¹): Above the yield value at nano (Fe+Cu+Mn+Zn) (77.928 Mg ha⁻¹), Significantly higher on all treatments including the teta combination of conventional fertilizer as for the single spray, the Manganese spray was superior to that of the soft tubers, which was 30.223 Mg ha⁻¹ compared to zinc, copper and iron (27.333, 28.100 and 29.355 Mg ha⁻¹) respectively.

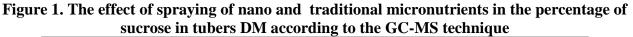
Percentage of tubers dry matter: The treatment of spray nano (Fe+Cu+Mn+Zn) was recorded (25.55%), The highest ratio was superior to all other spraying treatments, while the comparison treatment with water spraying was only 14.28% (lowest).

Dry matter tubers yield (Mg ha⁻¹): Also,the results showed that the nano spray (Fe+Cu+Mn+Zn) was (19.906 Mg ha⁻¹) as compared with the control (3.234 Mg ha⁻¹) and treatment of traditional fertilizers (6.284 Mg ha⁻¹).

Dry matter yield of vegetative (Mg ha⁻¹): It appears from Table 3. that all fertilizer combinations have a significant effect on the yield of the vegetative dry matter by compared with the control treatment, The treatment of nano (Fe+Cu+Mn+Zn) was recorded (6.584 Mg ha⁻¹) While the comparative treatment recorded a dry matter yield (3.390 Mg ha⁻¹).

(Mg ha⁻¹): Single spray Inulin yield treatments. di combinations, tri. tetra combination of nano fertilizer and traditional tetra combination, had a significant effect on the inulin yield, and achieved the highest rate of inulin in the treatment of spray nano (Fe+Cu+Mn+Zn) which amounted to (13.235 Mg ha⁻¹) in comparison to the control treatment (1.201 Mg ha⁻¹) (Table 3). Effect of spraving micro-nutrient nano fertilizers in the content of dry tubers of active sucrose and ascorbic acid: Figure 1. Shows the treatments for spraying of nanofertilizers with their different combination single, di, tri, tetra and tetra synthesis with traditional has made leaps in sucrose percentages compared with the control treatment. The treatment of the quaternary combination of nano (Fe+Cu+Mn+Zn) recorded the highest percentage (61.13%) compared to the control treatment (27.5%).





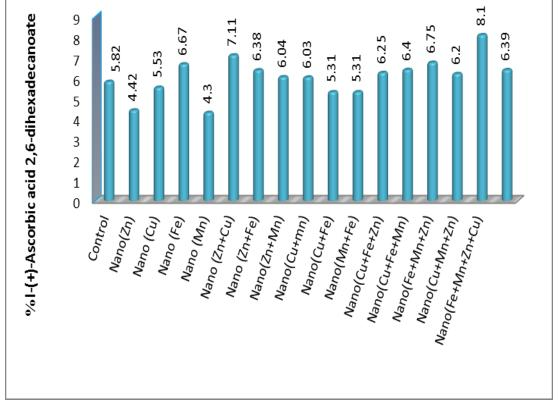


Figure 2: Effect of spraying nano micronutrients in percentage of l - (+) - Ascorbic acid2.6dihexadecanoate according to the G C-MS technique

The result showed that there is a differential effect of single spray treatments ,dual, triple and quaternary nano micronutrients and the traditional combination in the percentage of ascorbic acid compared with the treatment of the control the treatment of nano-spray combination (Fe+Cu+Mn+Zn) recorded the highest rate (8.1%) Figure 2...While the control treatment (5.82%). Also the results showed the same chart that the dual combinations of nano (Cu+ Fe) and (Mn+Fe) were equal (5.31%). but the treatment of traditional combination (Fe+Cu+Mn+Zn) arrived to (6.39%). The availability of micronutrients, such as copper, zinc, iron and manganese, is clearly and significantly affected by soil pH, CaCO₃ content, and micronutrient deficiencies are usually associated with calcareous soils of arid and semi-arid regions (33).the response of Jerusalem artichoke crop to spraying the micro-nutrients fertilizers is expected. The role of copper, zinc, iron and manganese in the formation of amino acids, carbohydrates, energy compounds, and increased respiration and photosynthesis processes in the plant has been supported by a number of researchers (23 and 45).zinc is a promoter of enzymes and the formation of nucleic acids and is involved in the formation of amino acid Tryptophan, which is the basic material for manufacturing Indole Acetic Acid(IAA) It is important to elongate and grow cells so there have been increases significantly in the studied traits that are consistent with what he found(11 and 41). The results of the study showed that the treatment of foliar fertilization with four nano chelate micro-nutrients (Mn + Fe + Zn + Cu)showed significant superiority over the others treatments, Including the quadruple the treatment of traditional fertilizer sources. In most characteristics of vegetative growth and components of the studied yield. There was also a significant increase in the rest of the transactions compared to the control treatment, Three nano micro nutrients sprayers came in second two nutrients were spraved in the third place, followed by single fertilization with one element It can be attributed to its role in many physiological processes such as increasing the chlorophyll content in the leaves necessary to raise the efficiency of photosynthesis (8 and 44). The significant increase in chlorophyll and vegetative yield increases the efficiency of photosynthesis, respiration and plant activity in the absorption of water and nutrients, which was reflected in the increase of soft tubers yield as well as in the metabolism of proteins (17). And increase the percentage of dry matter and its yield due to increases in the components of the yield. The results of this study showed that the addition of micronutrients spray on the vegetative parts was greater than the percentage of inulin and was similar to the effect of nutrient spraying on these parameters as reported in Yadegari, (44).In this study, the effect of nano(Fe, Cu, Zn and Mn) was determined by single and combination on the growth and yield of Jerusalem artichoke To our knowledge this is the first report showing that the spraying of nano-fertilizers of micro-elements has affected the improvement of the growth and yield of Jerusalem artichoke and the same response was obtained in other types of crops that have different requirements microfor nutrients.(15,24 and 28).there are still many unanswered questions about how the effects of micronutrients are affected by the increase in the yield and its components, the percentage of sucrose, ascorbic acid (vitamin C) in the Jerusalem artichoke tubers. one possibility is that micronutrient foliar nutrition can affect the accumulation of dry matter in vegetative parts and increase the percentage of dry matter in tubers (3,7 and 22). And that the spraying of the micro-nutrients was a catalyst for response to growth traits, which showed that the parameters of vegetative growth and different plants were significantly increased when nano fertilizers were sprayed similar compare to traditional fertilizers (10,16, 19 and 36). Nano fertilizers a high ability to penetrate and enter various plant tissues, especially the addition of spray on the Vegetative total of plant (19, 40 and 46). From obtained results, we conclude that spray nano micronutrients Fe, Cu, Zn and Mn are commonly used to be very useful for the long-growth Jerusalem artichoke crop at the level of 1 kg nano fertilizer ha⁻¹.which resulted in high chlorophyll SPAD and vegetative parts yield (Mg ha⁻¹), which have functions in the growth direct and development of the plant and maximize the yield, which was reflected on the yield of soft tubers and inulin (Mg ha⁻¹) sequentially. **REFERENCES**

1. A.O.A.C. 1990. Official Methods of Analysis. 13th. ed. Washington D.C. Association of the Official Analytical Chemist. 1015 P

2. Abou-Arab,A.A., T.Hala., and A.Ferial.2011.Physico-chemical properties of inulin produced from jerusalem artichoke tubers on bench and pilot plant scale. Australian Journal of Basic and Applied Sciences.5(5): 1297-1309

3. Alexander, A.and M. Hunsche. 2016.Influence of formulation on the cuticular penetration and on spray deposit properties of manganese and zinc foliar fertilizers. agronomy 6 : 39

4. Ali, A., S. Perveen, S. N. M. Shah, Z. Zhang, F. Wahid, M. Shah, S. Bibi, and A. Majid.2014. Effect of foliar application of micronutrients on fruit quality of peach. American Journal of Plant Sciences, 5, 1258-1264.

5. Alina,K.J., J.Krzysztof ,G. Magdalena and Z. Janusz. 2012. Jerusalem artichoke (*Helianthus Tuberosus* L.) as renewable energy raw material.*teka*. commission of motorization and energetics in agriculture. 12(2): 117–121

6. AL-Jobori, K., M. M.and S. A.AL -Hadithy.
2014.Response of potato (*Solanum Tuberosum*L.) to foliar application of iron , manganese, copper and zinc. Intl J Agri Crop Sci. 7 (7):
358-363

7. Alshaal, T., and H. El-Ramady. 2017.
Foliar application: from plant nutrition to biofortification Env. Biodiv. Soil Security .(1)
: 71-83

 Bouis, H. E. and A. Saltzman .2017. Improving nutrition through biofortification: A review of evidence from harvest plus, 2003 through 2016. Global Food Security, 12, 49-58
 Brkljača, J., M.Bodroža-Solarov, J. Krulj, S.Terzić, A.Mikić and A.M. Jeromela. 2014. Quantification of inulin content in selected accessions of Jerusalem artichoke (*Helianthus tuberosus* L.). Helia, 37(60), 105–112

10. Chhipa, H. 2017.Nanofertilizers and nanopesticides for Agriculture. Environ ChemLett 15,15–22. DOI 10.1007/s10311-016-0600-4

11. Chichiriccò, G., and A. Poma .2015.Penetration and toxicity of nanomaterials in higher plants Nanomaterials. *5*: 851-873

Danilcenko,H., S.Alvyra, 12. J.Elvyra, Z.Sandra .2017.The S.Barbara., and distribution of bioactive compounds in the tubers of organically grown ierusalem artichoke (Helianthus tuberosus L.) during the growing Period.Acta Sci. Pol. HortorumCultus. 16(3): 97-107

13. DeRosa, M., C.M. Monreal, M. Schnitzer,R. Walsh., and Y. Sultan. 2010.Nanotechnology in fertilizers. NatureNanotech. 5:91

14. Haynes, R.J. 1980. A Comparison of two modified kjeldhal digestion techniques for Multi- element plant analysis with conventional wet and dry ashing methods . *Comm. Soil* .*Sci. Plant Analysis* .*11(5):* 459-467

15. Janmohammadi .,M., N. Sabaghnia, S. Dashti and M. Nouraein. 2016. Investigation of foliar application of nano- micronutrient fertilizers and nano-titanium dioxide on some traits of barley. Biologija., 62(2): 148–156

16. Jyothi, T.V., and N.S. Hebsur.2017.Effect of nanofertilizers on growth and yield of selected cereals - A review. Agricultural Research Communication Centre 38 (2) : 112-120. <u>www.arccjournals.com</u>

17. Kamiab , F ., and E. Zamanibahramabadi. 2016. The effect of foliar application of nanochelate super plus ZFM on fruit set and some quantitative and qualitative traits of almond commercial cultivars. Journal of Nuts. 7(1):9 - 20

18. Karolina, A.V., A. P. Ekaterina, A. V .Elena, T.V .Lilia and B. Z. Kirienne. 2000. Usage of the inulin containing phytopreparation made of Jerusalem artichoke tubers in medical practice. Odessa Hydro meteorological Institute, Odessa, Ukraine. pp: 26.

19. Khan, M. R., and T. F. Rizvi .2017. Application of Nanofertilizer and Nanopesticides for Improvements in Crop Production and Protection. In: M. Ghorbanpour et al. (Eds.), Nanoscience and Plant-Soil Systems, Soil Biology 48, DOI 10.1007/978-3-319-46835-8_15, Springer International Publishing AG

20. Landon, L.R. 1984. Tropical Soil Manual.Booker Agriculture International Limited . PP: 450

21. Liu, R.,and L. Rattan.2016. Nanofertilizers. In: R. Lal (ed.) Encyclopedia of Soil Science, 3rdEdition, CRC Press

22. Maghsud,S. G., H. R. Mobasser and H. R. Fanaei. 2014. Effect of foliar application and time foliar application microelements (Zn, Fe, Mn) on safflower.J Nov. Appl Sci., 3 (4): 396-399

23. Mer.M., and E.H.E Ama.2014. Effect of Cu, Fe, Mn, Zn foliar application on productivity and quality of some wheat cultivars (*Triticum aestivum* L.).Journal of Agri-Food and Applied Sciences. 2(9): 283-291

24. Moinuddin, G., S. Jash, A. Sarkar and S. Dasgupta .2017.Response of potato (*Solanum tuberosum* L.) to foliar application of macro and micronutrients in the red and lateritic zone of west bengal. Journal of Crop and Weed, 13(1): 185-188

25. Morales-Díaz, A.B., O.O. .Hortensia , J.M. .Antonio, C.P Gregorio, G.M .Susana . and B.M. Adalberto .2017.Application of nano elements in plant nutrition and its impact in ecosystems. Adv. Nat. Sci.: Nanosci. Nanotechnol. 8 013001. (13pp). https://doi.org/10.1088/2043-6254/8/1/013001 26. Naderi, M.R., and A. Danesh-Shahraki.2013. Nanofertilizers and their roles in sustainable agriculture. Int. J. Agric. Crop Sci. 5:2229-2232

27. Nair, R., S.H. Varghese, B.G. Nair, T. Maekawa, Y. Yoshida., and D.S. Kumar, 2010. Nanoparticle material delivery to plants. *Plant Sci.* 179:154-163

28. Najafivafa, .Z., N. Falahi, M. Zare, S. N. Bohloli and A.R. Sirousmehr. 2015 . The Effects of Different levels of using Zinc nano chelated fertilizers and humic acid on Growth Parameters and on some quality and quantity Characteristics of Medicinal Plants of Savory. *Bull.* Env.Pharmacol. Life Sci.,4(6): 56-67

29. Parmar, M. B., and Y. War . 2016 Influence of foliar supplementation of zinc and manganese on yield and quality of potato, *Solanum tuberosum* L. International Journal of Farm Sciences 6(1): 69-73

30. Paungpt,D.,J.Sanun,V.Nimitr and P.Aran.2015. Growth and phenology of

Jerusalem Artichoke (*Helianthus Tuberosus* L.). *Pak. J. Bot.*, 47(6): 2207-2214

31. Puangbut, D., S.Jogloy, S. Srijaranai, N .Vorasoot, T. Kesmala and A.Patanothai .2011. Rapid assessment of inulin content in *Helianthus tuberosus* L. tubers. SABRAO J Breed Genet 43: 188-200

32. Rastogi, A., M. Zivcak, O. Sytar, H.M. Kalaji, X. He, S. Mbarki. and M. Brestic .2017. Impact of Metal and metal oxide nanoparticles on plant: A Critical Review. *Front. Chem.* 5:78. doi: 10.3389/ fchem. 2017.00078

33. Rengel, Z.,2015.Availability of Mn, Zn and Fe in the rhizosphere. Journal of Soil Science and Plant Nutrition, 15 (2), 397-409

34. Saengkanuk, A., S. Nuchadomrong, S. Jogloy, A. Patanothai., and S. Srijaranai .2011. A simplified spectrophotometric method for the determination of inulin in Jerusalem artichoke (*Helianthus tuberosus* L.) tubers. Eur Food Res Technol. 233: 609-616

35. Salim,S.Ch and N.Sh. Ali.2017.Guide For Chemical Analyses of Soil ,Water ,Plant and Fertilizers. University of Baghdad-College of Agriculture.pp:279

36. Sarlak, N., and A. Taherifar .2017. Encapsulation of Nanomaterials and Production of Nanofertilizers and Nanopesticides: Insecticides for Agrifood Production and Plant Disease Treatment. In: M. Ghorbanpour et al. (Eds.), Nanoscience and Plant–Soil Systems, Soil.pp: 481-498

37. Singh,M.D., C. Gautam, O.P. Patidar,H.M Meena, G.Prakasha and Vishwajith. 2017. Nano-Fertilizers is a new way to increase nutrients use efficiency in crop production. international journal of agriculture. review article. International Journal of Agriculture Sciences. 9(7):3831-3833

38. Tandon, H .L. S., 1999. Methods of Analysis of Soils, Plants, Waters and Fertilizers. 3rded Reprint. Fertilizer Development and Consultation Organization. Delhi, India.pp:204

39. Tatcha, O., T. Pornthap., T. Sudarat., and Y. Mamoru .2007. Ethanol production from Jerusalem artichoke by *zymomonas mobilis* in batch fermentation. kmitl Sci. Tech. J. 7. S1

40. Tripathi, D. K., S. Singh, S. Singh, R. Pandey, V. P. Singh, N. C. Sharma, S. M. Prasad, N. K. Dubey., and D. K. Chauhan

.2017. An overview on manufactured nanoparticles in plants: Uptake, translocation, accumulation and phytotoxicity. Plant Physiology and Biochemistry, 110, 2-12

41. Valadkhan, M., K.H. Mohammadi., and N. M.T. Karimi. 2015. Effect of priming and foliar application of nanoparticles on agronomic traits of chickpea. Biological Forum, 7(2):599-602

42. Vijisaral, E. D., R .Balamani and S.Arumugam 2014. Phytochemical analysis and GC-MS Analysis of Leaves of *Macrotyloma uniflorum*. European Journal of Biotechnology and Bioscience. 2 (5): 46-51

43. Wang,Z., H.H.Seung,Y.L. Sun ., and S.L. Soon.2016.Fermentation of purple Jerusalem artichoke extract to improve the α -glucosidase inhibitory effect *in vitro* and ameliorate blood glucose in db/dbmice .Nutrition Research and Practice. Published online. <u>http://e-nrp.org</u>

44. Yadegari, M., 2013. Effect of Foliar Application of Fe, Zn, Cu and Mn on Yield and Essential Oils of *Borago officinalis*. J. Appl. Sci. & Agric., 8(5): 568-575

45. Zain, M., I. Khan, R. W. K. Qadri, U. Ashraf, S. Hussain, S.Minhas, A.Siddique, M. M. Jahangir and M. Bashir. 2015 .Foliar Application of Micronutrients Enhances Wheat Growth, Yield and Related Attributes. *American Journal of Plant Sciences*, 6, 864-869.

http://dx.doi.org/10.4236/ajps.2015.67094

46. Zuverza-Mena, N., D .Martínez-Fernández, W. Du, J. A. Hernandez-Viezcas, N. Bonilla-Bird, M. L. López- Moreno, M. Komárek, J. R. Peralta-Videa., and J. L. Gardea-Torresdey .2017. Exposure of engineered nanomaterials to plants: Insights into the physiological and biochemical responses-A review. Plant Physiology and Biochemistry. 110: 236-264