A STUDY OF AQUATIC OLIGOCHAETES COMMUNITY IN THE UPPER PART OF AL- ABBASYIA RIVER / MIDDIE OF IRAQ

N.I. Al- Ameen

Prof.

H. J. Jawair Researcher

Dep. of Biology , Coll. of Science for Women , University of Baghdad .Iraq nadiaimadalameen@gmail.com

ABSTACT

In the current study aquatic oligochaetes worms were collected monthly from five sites along AL- Abbasyia river / Al-Najaf province, South Iraq for a period between February 2018 to January 2019. Physical and chemical parameters for river water were examined which include: Air and Water temperature, pH ,Electrical conductivity ,Salinity, Dissolved oxygen , Biological oxygen demand and Sediment texture. The results showed a number of 5039 individuals of aquatic Oligochaeta were identified as three families Naididae ,Lumbriculdae and Enchytraaeidae .Tow species of Naididae *Allonais pectinata* (Stephenson, 1910) and *Dero (Dero) dorsalis* Forroniere, 1899 are considered as a new records in Euphrates River . Results showed the site S4 was highest number of worms site, 1323 worms of 17 species were found, while the lowest number of 579 individuals of 11 species were recorded in S2. J-card index for similarity showed that the highest similarity was between site S2 and site S3. Temporally, the highest individual numbers were recorded during September, while in April the lowest individual's number was recorded.

Keywords: freshwater worms community, naididae lumbriculdae enchytraaeidae

مجلة العلوم الزراعية العراقية -2020 :51 (3):930-930 المائية في الجزء العلوي من نهر العباسية اوسط العراق دراسة لمجتمع الديدان قليلة الاهلاب Oligochaetes المائية في الجزء العلوي من نهر العباسية اوسط العراق ناديا عماد الامين هيفاء جواد جوير الباحث الباحث قسم علوم الحياة ,كلية العلوم للبنات, جامعة بغداد, بغداد, العراق

المستخلص

في هذه الدراسة جمعت الديدان الحلقية المائية قليلة الإهلاب oligochaetes شهريا من خمس محطات منشرة على نهر العباسية /محافظة النجف ,جنوب العراق خلال المدة من شباط2018 لغاية كانون الثاني 2019. تم قياس بعض المعايير الفيزيائية والكيميائية لماء النهر والتي تضمنت درجة حرارة الهواء والماء والاس الهيدروجيني و التوصيلية الكهريائية والملوحة تراكيز الاوكسجين المذاب والمتطلب الحيوي للأوكسجين ونسجة الراسب .اظهرت النتائج جمع وتشخيص 5039 فردا من تراكيز الاوكسجين المذاب والمتطلب الحيوي للأوكسجين ونسجة الراسب .اظهرت النتائج جمع وتشخيص 5039 فردا من تراكيز الاوكسجين المذاب والمتطلب الحيوي للأوكسجين ونسجة الراسب .اظهرت النتائج جمع وتشخيص 5039 فردا من الديدان قليلة الاهلاب المائية تعود الى ثلاث عوائل Naididae والماء والاس الهيدروجيني و التوصيلية الكهريائية والملوحة الديدان قليلة الاهلاب المائية تعود الى ثلاث عوائل Allonais pectinata و والماء والاس الهيدروجيني و التوصيلية النتائج مع وتشخيص 5039 فردا من مراكيز الاوكسجين المذاب والمتطلب الحيوي للأوكسجين ونسجة الراسب .اظهرت النتائج جمع وتشخيص 5039 فردا من الديدان قليلة الاهلاب المائية تعود الى ثلاث عوائل Allonais pectinata و Enchytraaeidae النتائج تسجيل جديد للنوعين(Dero (Dero) dorsalis و الديدان الحيوي منه مالموقع رقم 4 اعلى عدد من الديدان بلغ 1323 فردا , توزعت على 17 نوع مينا مال في التشابه –لايينما كان اقل عدد من الديدان بلغ 1323 فردا , توزعت على 17 نوع مليما كان اقل عدد من الديدان المائيو مالموقع رقم 2وتوزع على 11 نوع .وفيما يخص نتائج دليل التشابه –لايينما كان اقل عدد من الديدان المائيو مين الموقعين رقم 2و 3. زمانيا كان شهر ايلول هو الاوفر في اعداد الديدان الما شهر نيسان ماليوكان عدان الاقل عددا

الكلمات المفتاحية: مجتمع ديدان المياه العذبة, lumbriculdae, naididae .

*Received:12/8/2019, Accepted:17/11/2019

INTRODUCTION

Al-Abbasyia river is one of the branches of Euphrates River, about five kilometer after AL-Kifil city at the south of Iraq. It passes through Babil and Al-Najaf provinces to wide spaces of farmlands, and there is a barrage on it known as AL-Abbasyia Barrage which was created in 1984 (8.28). Oligochaeta are considered as a subclass of class Clitellata, Phylum Annelida . They are placed in two Megadrili superorders, and Microdrili. Megadrili are relatively large worms such as the earthworms, while microdrili are mostly smaller, with thin body, and all are aquatic without any terrestrial relatives. This groups of benthic invertebrated considered as one of the most important groups of aquatic habitat as a good fish food (24), and for water assessment (27, 33). Aquatic oligochaetes are usually small, ranging from 1mm to a few centimeters in length and represent about third of almost valid species described to date. About 1700 valid species of aquatic oligochaetes are known to date, of these about 1,100 are freshwater. The most specious group is the Tubificid worms, with over than 1,000 described species including 582 being consider as freshwater inhabitants (25). They are most commonly found in soft sediments rich in organic matter, and several species characteristically live in sites that receive organic pollution. Some of them have an ability to resist some types of pollutants, and used as a bio-indicators (31). Like all aquatic oligochaetes, tubificids respire cutaneously, but a unique feature of this family is that some species can tolerate anoxic conditions. Most tubificids are deposit feeders, subsisting on organic detritus and its associated microflora. A few species of the tubificid worms reproduce predominantly by fragmentation (e.g., Aulodrilus spp. and Tasserkidrilus harmani), but most are sexually reproducing hermaphrodites. Previously, these worms were grouped in a separate family - Family Tubificidae, - (9), but a phylogenetic analysis based on 18S rDNA sequences indicated its phyllogenetically nested with the Naidid worms of Family Naididae (11).Accordingly, these two taxa were regarded as a single Family Naididae, and regarding the previous family Tubificidae as many

subfamilies including Tubificinae. Rhyacodrilinae, phallodrilinae, Limnodrilinae, and Telmatodrilinae Naidid worms are a group of small transparent worms, usually less than 2cm long, common in both running and standing water ecosystems, found in the sediment or within the aquatic macrophyta and filamentous algae (17) and other aquatic organisms, such as sponges (12, 19) and gastropoda (13,20). This group, have many sub families including the previous family as subfamily Naidinae Niadidae and subfamily Pristininae . Members of the Naidid worms are characterize by their paratomic asexual reproduction to form a chain of many zooids (23). Many investigators in Iraq referred to the community of aquatic oligochaetes worms in different Iraqi water bodies (2, 3, 4, 6, 7, 21, 22, 26). Jaweir (18) refers to the recording of 54 species of aquatic Oligochaeta in different Iraqi surface water(31 Naidinae, 8 pristininae, and 15 Tubificinae). Another studies used the aquatic oligochaetes as a bioindicator to the pollution in the water (5,15,16). The diversity and abundance of aquatic oligochaeta in this river are the goal of this study, in addition to study their special and temporal distribution.

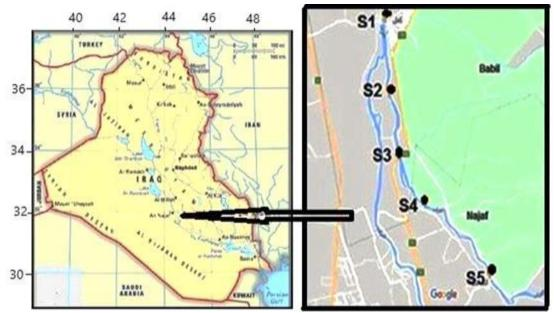
MATERIALS AND METHODS

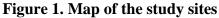
Sediment and aquatic plants samples were collected monthly from each study sites as in(Table 1) and (Figure 1) as three replicates for each site, during the period from February 2018 to January 2019, by using an Ekman grab 15X15cm with a total area of 225 cm^2 Just 1 m from river edge. Three replicates of each sample were collected in suitable size plastic containers filled with river water. Air and water temperature was measured in the field using thermometers. Water samples were also collected monthly for chemical analysis according to (1) Air and Water temperature were measured by using a mercurv thermometer, pH and Electrical conductivity EC. µs/cm² were measured by (HACH HQD) multi-meter device, salinity was measured by: S%= (14.87-Ec) /1859.08. Dissolved Oxygen DO. was measured by Winkler's modified method with the Biological Oxygen Demand BOD5.The sediment texture was analysis chemically by the hydrometer method in the central laboratory in the college of science / Baghdad university. By calculating the percent of finer and using the volume distribution curve the sediment texture type diagnosis. Aquatic oligochaetes worms were collected and examined from sediment and aquatic plants using 6.4X objective lens of dissecting microscope (WILD M38). A temporary slides of aquatic oligochaetes worms were prepared for identification according to (21), and Identify to species level according to (9,32). The number of each species then recorded for each samples. The percentage of each species and its frequency in the samples were calculated. J-cared Index of Similarity were calculated according to(30).

Table 1. Study sites coordinates and
description from

Site Coordinates					
number					
S1	32°13'26.15''N , 44°21'46.40''E				
S2	32°10'55.08''N, 44°21'56.04''E				
S 3	32°08'47.01''N , 44°22'29.07''E				
S4	32°07'11.09''N, 44°23'43.07''E				
S 5	32°04'46.01''N , 44°26'56.09''E				

https://maps.google.com





https://maps.google.com RESULTS AND DISCUSSTION

Table 2) shows the maximum , minimum and the average values of the physical-chemical parameters for all study sites. Air and water temperature averages range between 30.3-30.9 & 21-21.6 °C respectively, whereby the least degree was recorded in February and the highest in August ; pH averages were ranged between 7-7.5 while EC, averages were about 990.8-1101.5 μ s/cm². Salinity averages were ranged between 0.5-0.6%. DO averages were between 7.4-8.9 mg/l and BOD₅ averages were

between 2.4-3.3mg/l. Algal blooming was spotted in April because of Eutrophication and water levels decrease due to low water provide in this month resulting in negative ecological results, this explain the high values in EC and BOD₅ while the lowest value of DO was recorded in April, because of the algal death, molt and aggregation of the organic maters (29). The results of the chemical analysis of sediment showed that the sediment type was often sandy-silt in all of the study sites (Table 3)

Table 2. Maximum , minimum and the average values of environmental factors in study sites
during the period from February 2018 to January 2019

uui	mg me perio	ou from redi	ruary 2018 u	o January 20	19	
	S1	S2	S 3	S4	S 5	
Air	(17.8-44.4)	(17.9-43)	(18-43)	(18.5-43)	(18.7-44.9)	
temperature C°	30.5	30.3	30.3	30.6	30.9	
Water	(10.5-27.9)	(10.2-28)	(11.3-28.5)	(10.9-27.9)	(11-21.5)	
temperature C°	21	21.1	21.6	21.4	21.6	
pН	(6.2-8)	(6.2-7.8)	(6.9-8.1)	(7.4-8)	(7-8)	
-	7	7	7.4	7.5	7	
Electrical conductivity	(710-2247) 1093	(720-2261) 1101.5	(692-1273) 997.2	(693-1268) 992.5	(702-1267) 990.8	
EC µs/cm ²						
Salinity%	(0.4-1.4)	(0.4-1.4)	(0.4-0.7)	(0.4-0.7)	(0.4- 0.7)	
	0.6	0.6	0.5	0.5	0.5	
Dissolved	(2.5-9.5)	(2.8-9.9)	(5.2-9)	(6.5-10.7)	(6.3-10.7)	
oxygen DO mg/l	7.6	7.9	7.4	8.9	8.7	
Biological	(2.2-5.9)	(2.1-7.7)	(2.1-3.2)	(2.1-3.2)	(2.1-3.5)	
oxygen demand	2.8	3.3	2.4	2.4	2.7	
$\frac{BOD_5 \text{ mg/l}}{T_2 \text{ blo} 2}$		C - 1 C 1 -		J	4 1*-	
Table 3 . The	e percentages	s of the Seal		during the s	tudy perio	
Texture	Study sites					
	S1	S2	S3	S4	S 5	
Sand	42	40	54	48	36	
Silt	32.5	32	35	31	35	
Clay	25.5	28	11	21	29	
Sediment type			Sandy- silt			

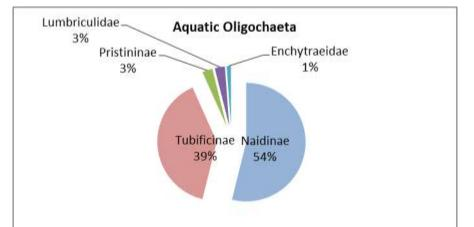
(Table 4) illustrates the identified species, the number of individuals and the occurrence frequency for each species in all sites during the study period. A number of 5039 individuals of aquatic oligochaetes were sorted and identified as 22 species . Branchiura sowerbyi was recorded the highest individual number of 1279, followed by Stylaria lacustris which was recorded 1035 individuals. Both Aulodrilus pigueti and Dero (Dero) dorsalis demonstrated the lowest number, which were 5 and 9 individuals respectively. (Figure 2) shows that the subfamily Naidinae recorded the highest percentages of 54% among collected oligochaetes worms, followed by Tubificid worms with 39%, while only few individuals of Prisitininae 3%, Lumbriculidae 3% and Enchytreaidae 1% were recorded. Among worms of subfamily Naidinae, Stylaria lacustris recorded the highest percentage of 38% followed by Nias spp, and Ophidonais serpentina with percentages of 25 and 20% respectively. The lowest percentage of 1% was recorded by Slavina appendiculata (Figure 3). Allonais pectinata (Stephenson, 1910) and Dero (Dero) dorsalis Forroniere, 1899 were

recorded in this study in site S4 and site S1 respectively, and they are considered as a new records in Euphrates River sediment. (14) referred to the preference of Stylaria lacustris to the vegetation cover on water and it can also be found in sandy- silt sediment and in the detritus on the edges of lakes and rivers throughout the year and since the type of the sediment texture in this study was sandy-silt this is also explain the high number of them. Some species of Naidid worms such as O. serpentina seem to be have a seasonal fluctuation (17, 21). Branchiura sowerbvi represented the higher percentages of 63% of the total tubificid worms, followed by Limnodrilus hoffmeisteri 32%, in addition to L. claparedeianus 3% L. udekimianus 2%, and few individuals of A. pigueti, which represents a percentage of less than 1% (Figure 4). Ducrot(10) referred to the tolerant of Branchiura sowerbyi for different ecological pressure and organic matters, so they are preferably presence on the edge of the rivers and, this explain their high individuals number. Spatially, The highest individuals number of 1323 and 17 species were recorded

in site S4, while the lowest individual number of 579 was recorded and identified as 11 species were recorded in S2, (Table 4). This site was described as an agriculture site compared to the other study sites, so it is expected that the agriculture drainage involve pesticides and fertilizers were raised in this site. Xiao-Long (34) said that the agriculture area with its agriculture wastes that resulting from irrigation and soil washing give rise to pollution and this an acceptable reason to reduce the numbers of species or diversity in this site. (Table 5) illustrates the J-card Index of Similarity. Results showed that the values were ranged between(42.8-71.4) the highest value was between site S2 and siteS3 which were most similar in species because these two sites were close distance . the lowest value was between site S3and site S4,this can be explained due to the effect of the dam on site S4 . (Figure 5) illustrates the monthly fluctuation of the oligochates species. The highest individuals number of 1090 was recorded in September ,while, the lowest Number of 244 was recorded in April, this is because the decrease in river water supplies that came from the AL-Hindiya dam in that time of the year.

Table 4. The	Numbers of different species of the aquatic oligochaetes in study sites, with
	percentage and frequency percentage of each species

Taxa	Species	S1	S2	S 3	S4	S 5	Total	frequencies %
	Allonais inaequalis (Stephenson, 1911)	0	0	18	0	0	18	20
	Allonais pectinata (Stephenson, 1910)	0	0	0	29	0	29	20
	Chaetogaster limnaei Von Baer, 1827	61	101	67	9	37	275	100
ae	Dero(Aulophorus) furcate (Müller,1773)	0	0	0	17	18	35	40
subfamily Naidinae	<i>Dero (Dero) dorsalis</i> Forroniere, 1899	9	0	0	0	0	9	20
Z	Dero (Dero) digitata (Müller,1773)	0	7	0	17	30	54	60
ily	Nais simplex Piguet, 1906	117	31	41	85	187	461	100
an	N. elinguis Müller,1773	0	30	36	89	0	155	60
Idu	N. variabilis Piguet, 1906	16	0	0	58	0	74	40
IS	Ophidonais serpentina (Müller,1773)	43	33	126	188	140	530	100
	<i>Slavina appendiculata</i> d`Udekem, 1885	0	0	33	0	0	33	20
	<i>Stephinsoniana trivandrana (</i> Aiyer,1926)	0	0	0	12	0	12	20
	Stylaria lacustris(Linnaeus, 1767)	196	167	229	233	210	1035	100
subfamily Pristininae	pristena aequiseta Bourne, 1891	8	0	9	0	10	27	60
subfa Pristi	Pristena longiseta Ehrenberg, 1828	12	12	25	14	40	103	100
	Aulodrilus piguet Kowalewski, 1914	5	0	0	0	0	5	20
Subfamily Tubificinae	Limnodrilus.claparedeianus Ratzel, 1868	13	11	10	19	8	61	100
ubfa ubifi	L. hoffmeisteri Claparéde, 1862	165	71	124	140	114	614	100
S E	L. udekemianus Claparéde, 1862	4	3	4	16	6	33	100
subfam ily Rhvarv	Branchuira sowerbyi (Beddard 1892)	272	113	239	200	455	1279	100
	Lumbriculus variegatus family:Lumbriculidae	0	0	0	139	0	139	20
	<i>Enchytraeus</i> sp .family:Enchytraeidae	0	0	0	58	0	58	20
	Total No. of species	921 13	579 11	961 13	1323 17	1255 12	5039	



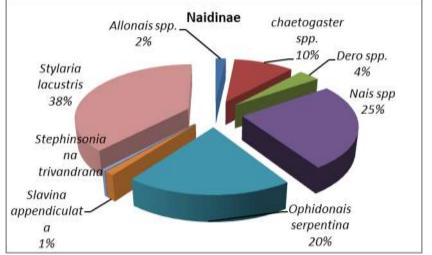
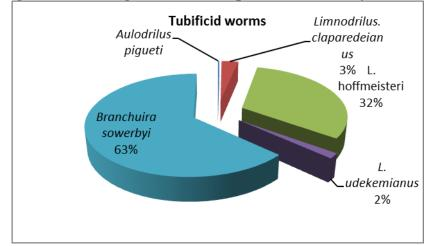
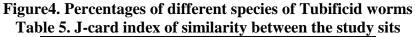


Figure2. Percentages of different groups of aquatic oligochaete

Figure3. Percentages of different species of Subfamily Naidinae





Sites	S2	S 3	S4	S5
S1	60	52	50	66.6
S2		71.4	64.7	62.5
S3			42.8	66.6
S4				61.1

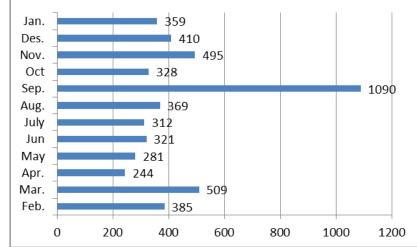


Figure5. Monthly fluctuation of the total numbers of Aquatic Oligochaeta in all study sitesREFERENCEStubicifidwormBranchiurasowerbyi:

1. American Public Health Association (APHA). 2003. Standard Methods for Examination of Water and Wastewater. 20rd ed. Washington DC

2. Al-Abbad MY. 2010.New records of *Pristina proboscidea* and *P. aequiseta* (Oligochaeta: Naididae) from Iraq. Marsh Bulletin.5(2):132-42

3. Al-Abbad MY .2012. New Records of twelve species of Oligochaeta (Naididae and Aeolosomatidae) from the Southern Iraqi Marshes, Iraq. IJSR. 147(618):1-7

4. Ali LA .2006. A Study of Macroinvertebrates Community in the Middle Sector of Greater Zab River, Iraq Ph. D. Dissertation. Univ. of Baghdad. Iraq.pp:123

5. Al-Jaff DK, and HJ Jaweir .2018. Meiobenthic Aquatic Annelids Community in River TigrisBaghdad province / Iraq, Mesop. environ. J.Special Issue E. 162-171

6. Al-Mayah SH, and MY Al-Abbad. 2010.New records of two species of oligochaetes (Naididae): Pristina longiseta and P. macrochaeta from Iraq, with notes on their morphology and reproduction. Mesopotamian Journal of Marine Science. 25(2):166-75

7. Almukhtar EA , HA Sabtie , and HJ Jaweir . 2012.Aquatic Oligochaetes of Iraq's Southern Marshes. Baghdad Sci. J.9(3):472-80 8. Azeez HK , HA Umran ,and KH Maitham .2015. Water pollution in the stream of AL-Kifl Journal of Babylon University for Basic Education. (19):594-604

9. Brinkhurst RO, and BG Jameison .1971. Aquatic Oligochaetes of the World Univ .of Toronto press.Toronto,Canada.pp859

10. Ducrot V, AR Péry, H Quéau, R Mons, M Lafont, and J Garric .2007. Rearing and estimation of life-cycle parameters of the

tubicifid worm *Branchiura sowerbyi*: Application to ecotoxicity testing. Science of the Total Environment. 384(1-3):252-63

11. Erseus C , MJ Wetzel , and L Gustavsson .2008. ICZN rules—a farewell to Tubificidae (Annelida, Clitellata). Zootaxa. 1744(1):66-8

12. Gorni GR ,and R.da G Alves. 2008. Naidiae species (Annelida:Oligochaeta) associated with the sponge *Metania spinata* (Carter,1881)(Porifera:Metaniidae)from a south eastern Brazilian reservoir).Acta Limnol.Bras.20(3):261-263

13. Gorni GR, and R.da G Alves. 2006.Naidiae(Annelida,Oligochaeta)

associated with *Pomacea bridgesii* (Reeve) (Gastropoda, Ampullaridae). Revista Brasileira de Zoologia. 23(4):1059-1061

14. Haaren TV, and J Soors .2011. Aquatic oligochaetes of The Netherlands and Belgium and notes on the occurrence in Germany including annotated and illustrated keys to species (Annelida, Clitellata).302p.

15. Jaweir HJ, and MH Al-Sarai . 2016. The aquatic annelid community in Lake Al-Delmage / Iraq. Biologia.71(1):1-6

16. Jaweir HJ, and SS Ibraheem . 2004. Pollution Bio-indicators In Al-Diwania River A1- Qadisiah Province/Iraq. Baghdad Sci. J. 1(1):23-31

17. Jaweir HJ ,and MM Radhi .2013. Naididae (Clitellata:Oligochaeta) and Aeolosomatidae (Polychaeta Aphanoneura) species associated with aquatic plants in Tigris River/Baghdad / Iraq. Baghdad Sci. J. 10(1):116-123

18. Jaweir HJ .2014. Checklist of aquatic oligochaete species in Tigris-Euphrates rivers basin .Baghdad Sci. J. 11(3):1397-1404

19.Jaweir H J, and MD Salman .2014. Study of Naidid worms community associated with two species of aquatic plants in River Tigris inside Baghdad city/ Iraq. Baghdad Sci. J. 11 (3): 1341-1334

20. Jaweir H J, and HH Abid-Ali.2015. Association of aquatic worms and infected snails with digenean larvae. Baghdad Sci. J.21(2): 273-278.

21. Jaweir HJ, and EOS Al-Janabi. 2012. Biodiversity and abundance of aquatic oligochaetes family Naididae in the middle sector of Euphrates River at Al-Mussayab city / Iraq. The international journal of environment and water 1(1): 122- 130

22. Jaweir HJ, and AM Alwan .2013. Sludge worms species (Oligochaeta: Naididae: Tubificinae) from different aquatic habitat in Baghdad/Iraq. Baghdad Sci. J.10(2)280 269-.

23. Learner MA . 1979.The geographical distribution of Naidiae(Oligochaeta) in Britain. Hydrobiologia.66(2):14-135

24. Lietz DM .1987. Potential for aquatic oligochates as live food in commercial aquaculture .Hydrobiologia .155:309-310

25. Martins R T , and R.da G Alves. 2008.Occurrence of Naididae (Annelida: Oligochaeta) from three gastropod species in irrigation fields in southeastern Brazil. Biota Neotropica. 8(3):0-0

26. Nashaat MR .2010. Impact of AL-Durah Power Plant Effluents on Physical, Chemical and Invertebrates Biodiversity in Tigris River Southern Baghdad. PhD. Dissertation, College of Science, Baghdad University

27. Rodriguez P, and TB Reynoldson .2011.The Pollution Biology of Aquatic Oligochates.Springer Dordrecht Heidelberg London New York:pp65-66

28. Salman JM , SK Lafta, and HJ Jawad .2008.A limnological study on AL- Abbasyia River-Iraq . QJPS. (1)3:48-53

29. Shinde R, and S Gawande.2016. Eutrophication and Aquatic Life. Int. J. Adv. Sci. Eng. Tech. 4(2) : 238-243

30. Southwood TR .1978.Ecological Methods with Particular Reference to the Study of Insect Populatons .2nd ed .London Chapman and Hill. pp: 524

31.Thorp JH, and DC Rogers. 2014. editors. Thorp and covich's freshwater invertebrates: ecology and general biology. Elsevier.pp:1118 32.Timm TA .2009. Guide to the freshwater Oligochaeta and Polychaeta of Northern and Central Europe. Lauterbornia.66:1-235

33.Verdonschot PFM .2007.Spatial and temporal re-distibution of Naididae(tubificoid naidid)and naidids S Str., Annelida, Clitellata) in Europe due to climate change:a review based on observational .ACTA dated Hydrobiologica.31:16-20

34. Xiao-Long W, L Yong-Long, YIH Jing .2007. Identification of Anthropogenic Influences on water quality of river in watershed .Journal of Environmental Sciences. 19:475-481.